HR2304/70





Philips Consumer Lifestyle

ServiceManual

PRODUCT INFORMATION

General

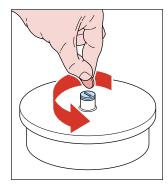
- Cooling disc/container is to be kept in a 3 or 4-star freezer or freezing compartment of the refrigerator.
- The stirrer (Pos. 2) should actually be functioning when the bowl is being filled otherwise the ingredients will immediately freeze onto the cooling disc/container.

Safety

- This product meets the requirements regarding interference suppression on radio and TV.
- After the product has been repaired, it should function properly and has to meet the safety requirements as officially laid down at this moment.

Service Information

 If the cooling disc is not stored in the freezer, the bottom may bulge.
Should this occur, release the overpressure inside the cooling disc by opening the valve by means of a coin.



Warning!

Only open the valve to release the overpressure when the cooling disc is placed on a horizontal and solid surface!

TECHNICAL INFORMATION

- Power consumption motor : 20 W

- Voltage : 220 or 230 V - 50 Hz

: 240 V - 50 Hz : 110 or 120 V - 60 Hz

- Cordset : 140 cm free length

- Freezing time of cooling Disc : 18 hrs

DISASSEMBLY-AND RE-ASSEMBLY ADVISE

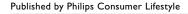
- No specific issues.

REPAIR INSTRUCTION

- No specific issues.

OPTIONAL (accessories)

- No specific issues.

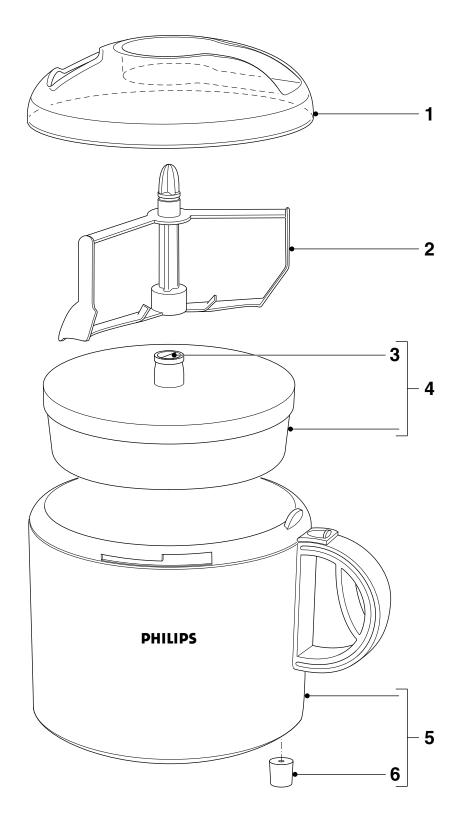


Printed in the Netherlands

© Copyright reserved

Subject to modification





Service code	Description
4203 035 86900	Container Lid
4203 035 86910	Stirrer
4203 065 64810	Valve Assy
4822 511 90025	Cool Disc
4203 035 86920	Contaier (incl. Studs)
4822 462 40374	Stud
	4203 035 86900 4203 035 86910 4203 065 64810 4822 511 90025 4203 035 86920